Celebrity Silhouette® Deck Plans

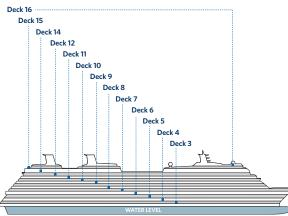




Celebrity Silhouette Ship Specifications

Occupancy: 2,886 Tonnage: 122,400 Length: 1,047 feet Beam: 121 feet Draught: 27 feet

Cruising Speed: 24 knots Electric Current: 110/220 AC Ship's Registry: Malta Entered Service: 2011



Smoking Policy For all Celebrity ships, smoking is not permitted in any dining venue, casino, theater, hallway, elevator or corridor, nor inside any stateroom or on any stateroom veranda, resulting in a cleaner, fresher and healthier environment. Cigarette, cigar and pipe smoking (this includes all smoking-like products, such as electronic cigarettes) is only permitted in designated outdoor areas.

1. Celebrity Silhouette 2. Lawn Club Grill

Experience it at celebritycruises.com. To book, call us at 1-800-852-7239, or contact your travel agent.

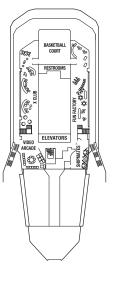
Staterooms with an upper bed and sofa bed accommodate a maximum of four guests. Accessible staterooms with a sofa bed accommodate a maximum of three guests. Accessible suites with a sofa bed accommodate a maximum of four guests. Staterooms 1547, 1549, 1552 and 1554 have partially obstructed views. Staterooms 2130, 2132, 2134 and 2136 have roll-in showers, no bathtubs.

Deck plans are not drawn to scale. Deck numbers reflect upper guest levels. For an interactive deck plan experience, 360° virtual tours of stateroom categories, and the most up-to-date deck plans, visit celebritycruises.com.

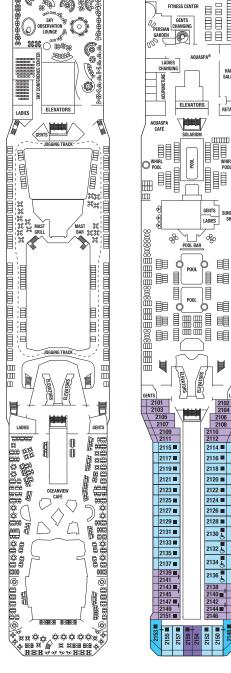
Deck 14

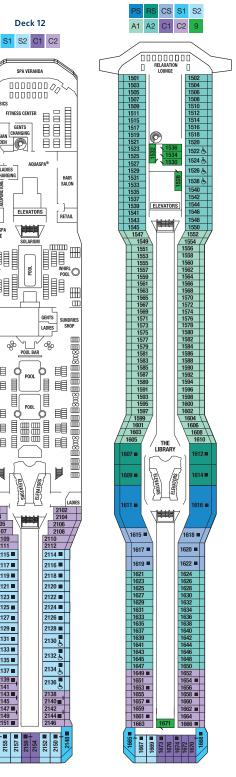
3088088088088080

Deck 15 Deck 16









Deck 11

Deck 12

- Penthouse Suite Royal Suite
- CS Celebrity Suite
- Sky Suite 1 S2 Sky Suite 2

A2 AquaClass 2

- A1 AquaClass® 1
- C2 Concierge Class 2
 - C3 Concierge Class 3 FV Family Veranda Stateroom

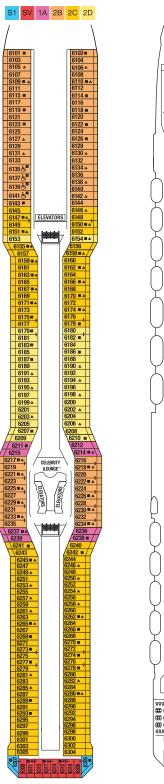
C1 Concierge Class 1

- SV Sunset Veranda Stateroom 1A Veranda Stateroom 1A 1B Veranda Stateroom 1B
- 2C Veranda Stateroom 2C 2D Veranda Stateroom 2D 7 Ocean View Stateroom 7 8 Ocean View Stateroom 8
- 1C Veranda Stateroom 1C 9 Inside Stateroom 9 2A Veranda Stateroom 2A 10 Inside Stateroom 10 2B Veranda Stateroom 2B
 - 11 Inside Stateroom 11 12 Inside Stateroom 12
- Convertible Sofa Bed
- ▲ One Upper Berth
- Two Upper Berths
- Connecting Staterooms
- ✓ Inside Stateroom Door Location
- Wheelchair Accessible Stateroom Featuring Roll-In Shower

Celebrity Silhouette® Deck Plans



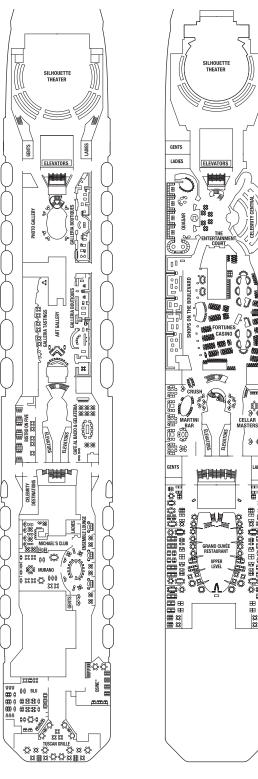
2C Veranda Staterooms have partially obstructed veranda views.

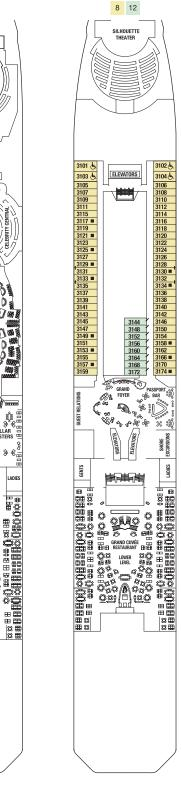


Deck 6

Deck 5

Deck 4





Deck 3

Staterooms with an upper bed and sofa bed accommodate a maximum of four guests. Accessible staterooms with a sofa bed accommodate a maximum of three guests.

Deck plans are not drawn to scale. Deck numbers reflect upper guest levels. For an interactive deck plan experience, 360° virtual tours of stateroom categories, and the most up-to-date deck plans, visit celebritycruises.com

Experience it at celebritycruises.com. To book, call us at 1-800-852-7239, or contact your travel agent.

- Penthouse Suite Roval Suite
- **CS** Celebrity Suite
- S1 Sky Suite 1 Sky Suite 2
- A1 AquaClass® 1
- A2 AquaClass 2
- C1 Concierge Class 1 C2 Concierge Class 2
- C3 Concierge Class 3
- FV Family Veranda Stateroom SV Sunset Veranda Stateroom 1A Veranda Stateroom 1A 1B Veranda Stateroom 1B
- 1C Veranda Stateroom 1C Veranda Stateroom 2A
- **2B** Veranda Stateroom 2B 2C Veranda Stateroom 2C
- 2D Veranda Stateroom 2D 7 Ocean View Stateroom 7 8 Ocean View Stateroom 8
- 9 Inside Stateroom 9 10 Inside Stateroom 10
- 11 Inside Stateroom 11 12 Inside Stateroom 12
- Convertible Sofa Bed
- ▲ One Upper Berth
- Two Upper Berths
- Connecting Staterooms
- ✓ Inside Stateroom Door Location
- Wheelchair Accessible Stateroom Featuring Roll-In Shower